
HOW TO READ THIS REPORT



RESPONSE RATE

My School's Response Rate

41%

- Results not reported for schools with a response rate less than 30%.
- Response rate estimated by dividing the school's April 2016 enrollment by total number of children parents report having at the school.

SCHOOL RECOMMENDATION

How likely are parents to recommend this school, on a scale of 1 to 10?

My School's Average Score

9.6

SCHOOL COMMUNITY

My School's Score	9 VERY STRONG
-------------------	---------------

How much do you agree with the following statements about your child's **school**?



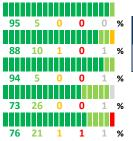
The office staff greets visitors warmly

The support staff (custodians, clerks, cafeteria staff, security) seem to care about the students

The school invites me to meetings and special school events

I know what the important issues are in the school

I have opportunities to participate in making decisions that affect the whole school community



%

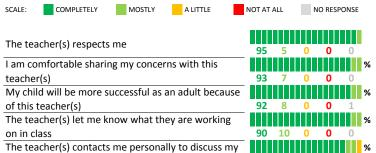
88 12 0 **0**

PARENT-TEACHER PARTNERSHIP

My School's Score	99	VERY STRONG
-------------------	----	-------------

How much do you agree with the following statements about your child's

teacher?



MEASURE SCORES

• Scores are calculated by aggregating the response items in that measure, giving more weight to those reponse items that are harder to agree with.

• Because schools are compared to other schools in the district, performance may be labeled "weak" despite having a majority of positive responses to individual items.

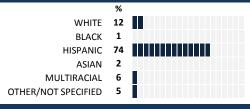
SCORE SCALE

80-100 VERY STRONG
60-79 STRONG

40-59 NEUTRAL 20-39 WEAK

0-19 VERY WEAK

SURVEYED PARENT RACE



SCHOOL SAFETY

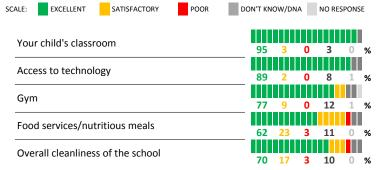
How much do you agree with the following statements about your child's school?

	SCALE:	COMPLETELY	MOSTLY	A LITTLE	N	OT AT	ALL	N	O RESF	ONSE	
	My child	l is safe going to	and from so	chool		86	14	0	0	0	%
	My child	l is safe at school	ol			91	8	0	0	1	%
	My child this scho	I feels like they	are part of a	community a	at	89	11	0	0	0	%
)		l's social and en	notional need	ds are met at		86	14	0	0	1	%
		is NOT a proble	m at this sch	nool		67	31		0		%

QUALITY OF FACILITIES

My School's Score 99 VERY STRONG

How would you rate the quality of the following facilities at your school?



ADDITIONAL ITEMS

How much do you agree with the following statements?

now much do you agree with the Johowing Statements:				
SCALE: COMPLETELY MOSTLY A LITTLE	NOT AT ALL NO RESPONSE			
The school's policies and programs reflect the				
diversity of the families in the community	84 15 1 0 0 %			
Students and parents are treated fairly regardless				
of social or cultural background	93 8 0 0 0 %			
There are many different ways I can be involved				
with the school	90 10 1 0 0 %			



support my child in school

child (strengths, weaknesses, etc.)

The teacher(s) provides suggestions for how to

Network - ISP